

modulineamodularsystem



MODULINEA.COM

Modulinea Modular Systems, Plot no. 21/39, Papdy Industrial Estate, Umela Phata, Vasai (W), Dist. Palghar- 401207. Tel.: +91 9326602550 | Email.: info@modulinea.com





Judex

Marina04 - 05
Acrylglass06 - 07
Glassica
Fenix12 - 15
Zenith I16 - 17
Zenith II18 - 21
PU Lacquer22 - 25
Velvet26 - 27
Synchron Prelam28 - 31
Cabinet Shades32 - 33
Leatherette34 - 35

INTRODUCTION

VISION

We aspire to be India's modular furniture industry benchmark for design, quality and innovation.

MISSION

The company has made the continuous search for quality & innovation its mission, renewing its proposals towards a customer centric approach to the most contemporary lifestyles and trends in modular furniture with exclusive, innovative, quality products.

VALUES



We integrate fair, honest, transparent and ethical code of conduct in every process. Becoming supplier of choice, delivering premium products and services, creating value for our customers.

RELIABILITY




We are passionate about achieving higher standards of quality and design. We focus on developing leading edge solutions in technology, processes and products. We are bold, agile, courageously taking on challenges, using deep customer insight to develop innovative solutions.

SUSTAINABILITY

ethical standards.

We invest in our people and partners, enable continuous learning and building caring & collaborative relationship based on trust and mutual respect. Fostering teamwork, nurturing talent, enhancing leadership capability and acting with pace, pride and passion.

RESPONSIBILITY



An honest commitment to sustain ability and to acting in environmentally friendly way. Providing a safe workplace, respecting the environment, caring for our communities and demonstrating high

Modulinea

MARINA

Acrylic panels in wide selection of colors with scratch resistance feature and matching edges for seamless feel for long lasting surfaces creating possibilities for modern design for your furniture.

DIMENSION : 8 x 4 FEET THICKNESS : 1 mm



MARINA SHADES (SCRATCH RESISTANT ACRYLIC) (Available in Birch Ply) MO 101 MO 103 MO 104 SUPER WHITE BUTTER MILK SLATE GREY MO 113 MO 114 MO 115 PRUSSIAN BLUE CAPPUCCINO MIDNIGHT BLACK MO 119 MO 120 MO 121 SACRAMENTO PICKLE GREEN BABY BLUE MO 129 MO 130 MO 131 AEGEAN BLUE PASTEL MINT PASTEL BROWN MO 135 MO 134 MO 136 LAVA CELESTIAL BLUE DESERT SAND

COMPLIANCE TO SAMPLE

Compliance to sample cannot be absolute because there are tolerance margins due to product variations (colours, materials, sizes) or caused by environmental factors (light, humidity etc...).Colour reproductions on paper can differ slightly from original colours. If the order is completed at different moments in time it is impossible to guarantee a perfect colour/facing match between the original layout and additional units.

FOR ORDERING, ALWAYS CHECK FOR AVAILABILITY OF FINISHES FOR EACH COLLECTION AND ITEM.

Modulinea





MO 105 NEUTRAL GREY



MO 106 ASH GREY





MO 117 DARK CHOCOLATE



MO 118 CRIMSON RED



MO 122 MARMALADE

MO 123 TEA GREEN



MO 132 TEAL



MO 133 CIDER SPICE





MO 506 FROZEN DEW

ACRYLGLASS

Acryl Glass panels are made from high quality scratch proof European acrylic sheets which have a glass effect, thus giving the appearance and depth just like real glass. This co extruded material combines the aesthetic advantages of real glass fronts with the processing and practical advantages of panels.

DIMENSION : 8 x 4 FEET

THICKNESS : 20 mm



ACRYLGLASS SHADES (LUSTER GLOSS) (Birch Ply 20mm Only) OSL AG 1002 AG 1006 AG 1008 WARM WHITE **IRISH BEIGE** IVORY AG 1071 SMOKE GREY ACRYLGLASS SHADES (SILK MATT) (Birch Ply 20mm Only) OSL ASM 1002 ASM 1006 ASM 1008 WARM WHITE IVORY **IRISH BEIGE** ASM 1071 SMOKE GREY

COMPLIANCE TO SAMPLE

Compliance to sample cannot be absolute because there are tolerance margins due to product variations (colours, materials, sizes) or caused by environmental factors (light, humidity etc...).Colour reproductions on paper can differ slightly from original colours. If the order is completed at different moments in time it is impossible to guarantee a perfect colour/facing match between the original layout and additional units.

FOR ORDERING, ALWAYS CHECK FOR AVAILABILITY OF FINISHES FOR EACH COLLECTION AND ITEM.

Modulinea

AG 1051 Sea green



AG 1061 DOVE GREY




ASM 1051 SEA GREEN

ASM 1061 DOVE GREY Modulinea

GLASSICA

Available in anti-fingerprint gloss and matte finishes, Glassica is resistant to scratching, chemicals, and temperature changes. In addition to being unbreakable and much lighter than glass, this surface provides practicality and ease of cleaning.

DIMENSION : 10 x 4 FEET THICKNESS : 2 mm (High Gloss), 3 mm (Matt)



GLAKS SHADES (HIGH GLOSS) (2mm Acrylic sheet/ 2mm Matching Back) HG 021 HG 032 HG 039 TORTORA BIANCO ROSSO MATTONE HG 064 HG 067 HG 089 GRIGIO REALE VERDE MUSCHIO **BLU LAGUNA** HG 173 HG 174 HG 177 OTTONE CHAIRO ARGRNTO RAME



VERDE TROPICALE

COMPLIANCE TO SAMPLE

Compliance to sample cannot be absolute because there are tolerance margins due to product variations (colours, materials, sizes) or caused by environmental factors (light, humidity etc...).Colour reproductions on paper can differ slightly from original colours. If the order is completed at different moments in time it is impossible to guarantee a perfect colour/facing match between the original layout and additional units.

FOR ORDERING, ALWAYS CHECK FOR AVAILABILITY OF FINISHES FOR EACH COLLECTION AND ITEM.

Modulinea





HG 094 FANGO

HG 055

CAMMELLO




GRIGIO SASSO




HG 119 GRIGIO SINGAPORE





HG 200 BLU MARINO



HG 201 **BLU BALTICO**



GLASSICA



M 202 Verde tropicale

COMPLIANCE TO SAMPLE

Compliance to sample cannot be absolute because there are tolerance margins due to product variations (colours, materials, sizes) or caused by environmental factors (light, humidity etc...).Colour reproductions on paper can differ slightly from original colours. If the order is completed at different moments in time it is impossible to guarantee a perfect colour/facing match between the original layout and additional units.

FOR ORDERING, ALWAYS CHECK FOR AVAILABILITY OF FINISHES FOR EACH COLLECTION AND ITEM.

Modulinea






m 094 Fango






M 119 Grigio singapore





m 200 Blu Marino



m 201 Blu Baltico

FENIX

An intelligent material based on cellulose, new generation resins and nano technologies having innovative properties. FENIX has a very unique matt surface with an irresistible soft touch and anti fingerprint properties, FENIX allows micro scratches to get thermally repaired.

DIMENSION : 10 x 4 FEET

THICKNESS : 1 mm






COMPLIANCE TO SAMPLE

Compliance to sample cannot be absolute because there are tolerance margins due to product variations (colours, materials, sizes) or caused by environmental factors (light, humidity etc...).Colour reproductions on paper can differ slightly from original colours. If the order is completed at different moments in time it is impossible to guarantee a perfect colour/facing match between the original layout and additional units.

FOR ORDERING, ALWAYS CHECK FOR AVAILABILITY OF FINISHES FOR EACH COLLECTION AND ITEM.

Modulinea

0719 Beige Luxor



0720 NERO INGO



0749 Cacao orinoco



0750 VERDE COMODORO



FENIX



COMPLIANCE TO SAMPLE

Compliance to sample cannot be absolute because there are tolerance margins due to product variations (colours, materials, sizes) or caused by environmental factors (light, humidity etc...).Colour reproductions on paper can differ slightly from original colours. If the order is completed at different moments in time it is impossible to guarantee a perfect colour/facing match between the original layout and additional units.

FOR ORDERING, ALWAYS CHECK FOR AVAILABILITY OF FINISHES FOR EACH COLLECTION AND ITEM.

Modulinea



0789 Rosso namib



0793 Grigio Aragona



0794 Verde kitami

ZENITH I

Modulinea

ZENITH I

New generation Monotonic Low reflective Matt Surfaces with Electronic Beam Curing Technology for enhanced Micro Scratch removal, adding soft touch, anti stain & anti finger properties to create an irresistible piece of furniture.

DIMENSION : 10 x 4 FEET

THICKNESS : 1 mm





TM 026 **BEIGE ATACAMA**



TM 027



TM 028 ROSSO MARRAKESH





TM 018 NERO INTENSO




COMPLIANCE TO SAMPLE

Compliance to sample cannot be absolute because there are tolerance margins due to product variations (colours, materials, sizes) or caused by environmental factors (light, humidity etc...).Colour reproductions on paper can differ slightly from original colours. If the order is completed at different moments in time it is impossible to guarantee a perfect colour/facing match between the original layout and additional units.

FOR ORDERING, ALWAYS CHECK FOR AVAILABILITY OF FINISHES FOR EACH COLLECTION AND ITEM.

Modulinea





TM 004 BEIGE COSMIC



TM 005 CACAO DAVI



TM 009 GRIGIO OMBRA



TM 010 GRIGIO ANTHRACITE



TM 014 ROSSO TIZIANO



TM 015 ROSSO POMPEI



TM 019 **GRIGIO FERRO**





TM 024 VERDE COMO VERDE MANTIS


TM 025 BLU SQUALO

ZENITH II

New generation Monotonic Low reflective Matt Surfaces with Electronic Beam Curing Technology for enhanced Micro Scratch removal, adding soft touch, anti stain & anti finger properties in a variety of prints, designs finishes to create an irresistible piece of furniture.

DIMENSION : 10 x 4 FEET

THICKNESS : 1 mm



ZENITH SHADES (SOFT MATT) (Available in Birch Ply Only)





031 Siam Beige

032 SIAM GRAFITTE



034 ZINCO TOCCO



035 Peltro tocco





038 Marmo oro

COMPLIANCE TO SAMPLE

037

MARMO CALACATTA

Compliance to sample cannot be absolute because there are tolerance margins due to product variations (colours, materials, sizes) or caused by environmental factors (light, humidity etc...).Colour reproductions on paper can differ slightly from original colours. If the order is completed at different moments in time it is impossible to guarantee a perfect colour/facing match between the original layout and additional units.

FOR ORDERING, ALWAYS CHECK FOR AVAILABILITY OF FINISHES FOR EACH COLLECTION AND ITEM.





033 Siam lava





036 Corton Tocco





039 Kintsugi



ZENITH II






041 Marquiana



043 Retta oro



044 Retta scuro




046 SIAM BRONZO **047** Plisse oro

COMPLIANCE TO SAMPLE

Compliance to sample cannot be absolute because there are tolerance margins due to product variations (colours, materials, sizes) or caused by environmental factors (light, humidity etc...).Colour reproductions on paper can differ slightly from original colours. If the order is completed at different moments in time it is impossible to guarantee a perfect colour/facing match between the original layout and additional units.

FOR ORDERING, ALWAYS CHECK FOR AVAILABILITY OF FINISHES FOR EACH COLLECTION AND ITEM.





042 NERO CARRARA





045 Siam oro





048 Plisse Bronzo

Lacquer available in Matt, Gloss or Metallic Version.

Modulinea

PU LACQUER

PU LACQUER SHADES

(Available in HDHMR Only)

PU 01 PU 02 WHITE SMOKE SOFT PEACH **PU 06** Charcoal grey **PU 07** Pale slate PU 11 PU 12 LIMED OAK DARK TAUPE PU 17 Roman Coffee **PU 16** Granite Green PU 21 PU 22 RODEO DUST PINKISH GREY COMPLIANCE TO SAMPLE (light, humidity etc...).Colour reproductions on paper can differ slightly from original colours. FOR ORDERING, ALWAYS CHECK FOR AVAILABILITY OF FINISHES FOR EACH COLLECTION AND ITEM.

Available in a wide range of colours, compromising of board (MDF or Marine ply) coated in polyester or polyure than a lacquer. The

Modulinea



Compliance to sample cannot be absolute because there are tolerance margins due to product variations (colours, materials, sizes) or caused by environmental factors

If the order is completed at different moments in time it is impossible to guarantee a perfect colour/facing match between the original layout and additional units.

PU 03

PU 08 Grey Nickel

PU 13

PU 23

MOON MIST



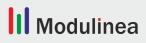
PU LACQUER



COMPLIANCE TO SAMPLE

Compliance to sample cannot be absolute because there are tolerance margins due to product variations (colours, materials, sizes) or caused by environmental factors (light, humidity etc...).Colour reproductions on paper can differ slightly from original colours. If the order is completed at different moments in time it is impossible to guarantee a perfect colour/facing match between the original layout and additional units.

FOR ORDERING, ALWAYS CHECK FOR AVAILABILITY OF FINISHES FOR EACH COLLECTION AND ITEM.







PU 30 Nile Blue



PU 35 Blue Jay

PU 39 Gum leaf

PU 40 Lemon grass





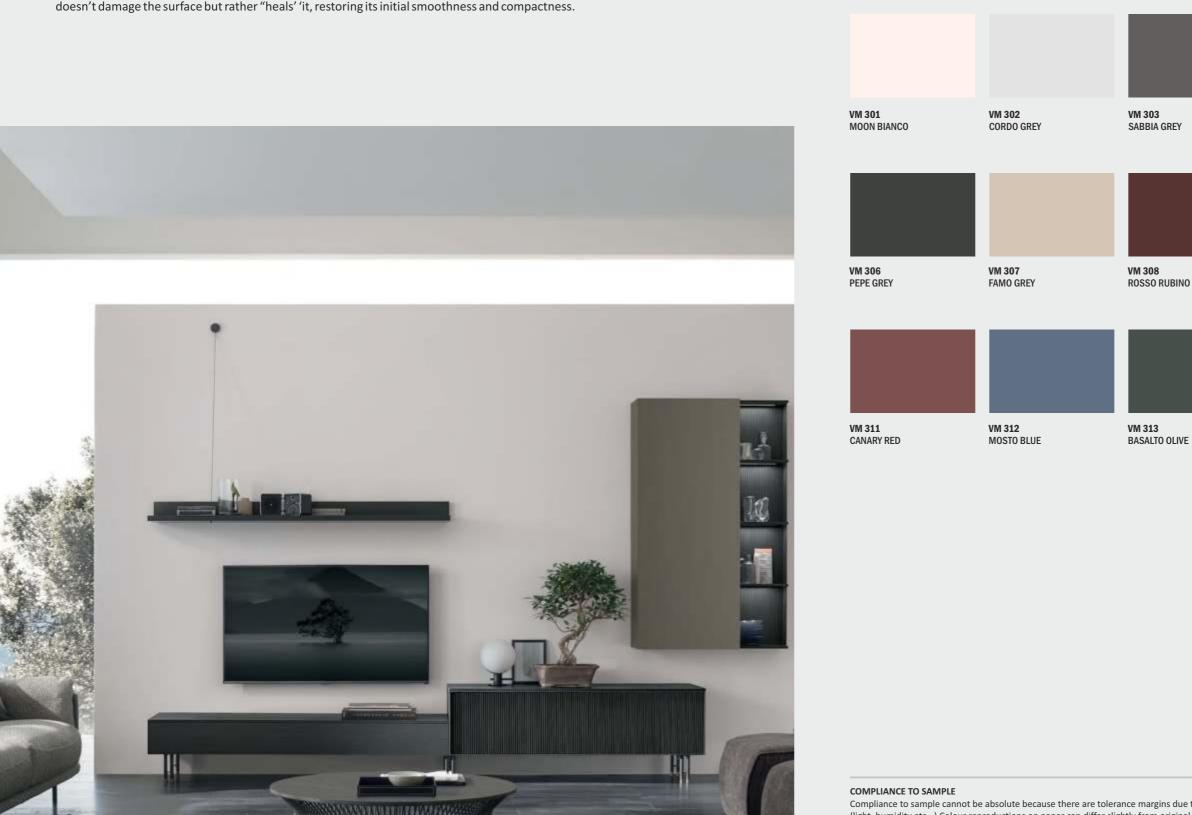
Modulinea

VELVET

VELVET SHADES (MATT)

(Available in HDHMR Only)

The Surface coated with range are totally anti-glare. They have very low opacity level, less than (or equal to) 5 gloss units. The Finish coating have thermal healing properties. In case of light scratches it is possible to repair the area using heat, which doesn't damage the surface but rather "heals' it, restoring its initial smoothness and compactness.



Compliance to sample cannot be absolute because there are tolerance margins due to product variations (colours, materials, sizes) or caused by environmental factors (light, humidity etc...).Colour reproductions on paper can differ slightly from original colours. If the order is completed at different moments in time it is impossible to guarantee a perfect colour/facing match between the original layout and additional units.

FOR ORDERING, ALWAYS CHECK FOR AVAILABILITY OF FINISHES FOR EACH COLLECTION AND ITEM.

Modulinea



VM 304 Terra Beige VM 305 Vision Cappuccino





VM 309 Blue avio



VM 310 Salvio yellow





VM 314 TIMO GREEN

SYNCHRON PRELAM

Modulinea

Impression are Synchronised Textured Plywood to offer innovative textures. The Feel of Real Wood and Veneer on Plywood. A Collection to inspire & create 9 feet high units specially for wardrobes.

DIMENSION : 9 x 4 FEET THICKNESS : 9 mm, 18 mm, 25 mm



SYNCHRON PRELAM

SYNCHRON PRELAM (Available in Marine Ply)





1053 WHITE WALNUT

1054 Noce Walnut



1062 Grigio oak

1215

PATINA ASH

1212 Molteni Bruno






1218 TUSCANY TAUPE

COMPLIANCE TO SAMPLE

Compliance to sample cannot be absolute because there are tolerance margins due to product variations (colours, materials, sizes) or caused by environmental factors (light, humidity etc...).Colour reproductions on paper can differ slightly from original colours. If the order is completed at different moments in time it is impossible to guarantee a perfect colour/facing match between the original layout and additional units.

FOR ORDERING, ALWAYS CHECK FOR AVAILABILITY OF FINISHES FOR EACH COLLECTION AND ITEM.






1055 BURMEST





1214 OAK NATURALE





3092 True oak



SYNCHRON PRELAM



SIENNA OAK

3135 GRIGIO BURL

SYNCHRON LEATHER (Available in Marine Ply)



004 Beige Pelle yml

D 002 Tortora Pelle



488 TUSCANY PELLE

COMPLIANCE TO SAMPLE

Compliance to sample cannot be absolute because there are tolerance margins due to product variations (colours, materials, sizes) or caused by environmental factors (light, humidity etc...).Colour reproductions on paper can differ slightly from original colours. If the order is completed at different moments in time it is impossible to guarantee a perfect colour/facing match between the original layout and additional units.

FOR ORDERING, ALWAYS CHECK FOR AVAILABILITY OF FINISHES FOR EACH COLLECTION AND ITEM.

SYNCHRON FABRIC (Available in Marine Ply)



476 BIANCO TESSURA



477 ANTHRACITE TESSURA





3137 ANTHRACITE BURL





379 Oranje pelle

CABINET SHADES

Modulinea

Adding value to the furniture with its exclusive shades and finish, a mix pallet of solid colours, textile and woodgrain finish helps to blend with various applications and provides liberty to design.

DIMENSION : 8 x 4 FEET

LAMINATE SHADES (SOLID)

(Available in Marine Ply/HDHMR/Birch Ply)



CS 102 GREY (Thickness : 0.6 mm)



CS 113 TAUPE (Thickness : 0.8 mm)



(Thickness : 0.6 mm)

CS 117 MIST GREY (Thickness : 0.6 mm)

CABINET SHADES (TEXTILE)

(Available in Marine Ply/HDHMR/Birch Ply)



CS 104 LIGHT TEXTILE (Thickness : 0.7 mm)




CS 105 DARK TEXTILE (Thickness : 0.7 mm)



CS 106 EXPRESSO (Thickness : 0.8 mm)


CABINET SHADES





CS 107 BEIGE JUTE (Thickness : 0.6 mm) CS 108 GREY JUTE (Thickness : 0.6 mm)

LAMINATE SHADES (TREND / WOODGRAIN) (Available in Marine Ply/HDHMR/Birch Ply)



CS 109 SPRING OAK (Thickness : 0.8 mm) **CS 110** ELEGANT ASH (Thickness : 0.8 mm)



CS 112 DARK WALNUT (Thickness : 0.8 mm)

COMPLIANCE TO SAMPLE

Compliance to sample cannot be absolute because there are tolerance margins due to product variations (colours, materials, sizes) or caused by environmental factors (light, humidity etc...).Colour reproductions on paper can differ slightly from original colours. If the order is completed at different moments in time it is impossible to guarantee a perfect colour/facing match between the original layout and additional units.

FOR ORDERING, ALWAYS CHECK FOR AVAILABILITY OF FINISHES FOR EACH COLLECTION AND ITEM.





CS 111 CANADIAN OAK (Thickness : 0.8 mm)

LEATHERETTE

Significant role in introducing and incorporating luxury wood veneers and laminates in interior concepts across the country. We focus on developing products that assists in uplifting the luxury quotient at affordable prices making it accessible to a wide clientele base.

DIMENSION : 8 x 4 FEET

THICKNESS : 2 mm




LEATHERETTE

LEATHERETTE SHADES







1008 GREY STONE



1016 OLIVE GREEN






7002 COPPER

COMPLIANCE TO SAMPLE

Compliance to sample cannot be absolute because there are tolerance margins due to product variations (colours, materials, sizes) or caused by environmental factors (light, humidity etc...).Colour reproductions on paper can differ slightly from original colours. If the order is completed at different moments in time it is impossible to guarantee a perfect colour/facing match between the original layout and additional units.

FOR ORDERING, ALWAYS CHECK FOR AVAILABILITY OF FINISHES FOR EACH COLLECTION AND ITEM.





1006 Graphite



1015 MUSTARD



5012 DUNE



